



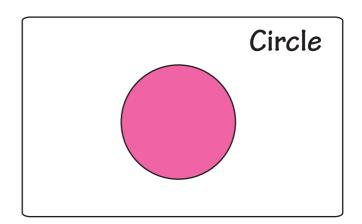
KINDERGARTEN

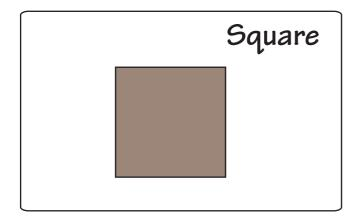
GEOMETRY 2D SHAPES




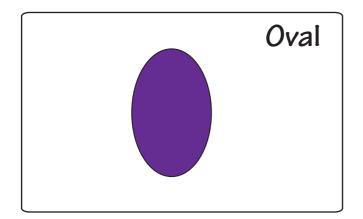
2D Basic Shapes Chart

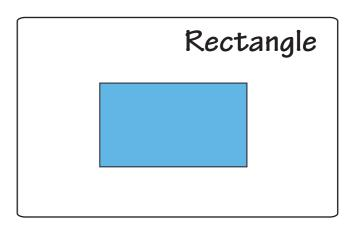


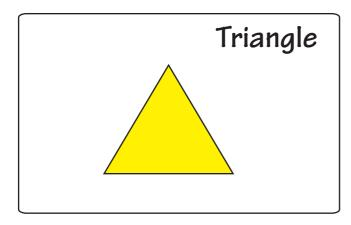


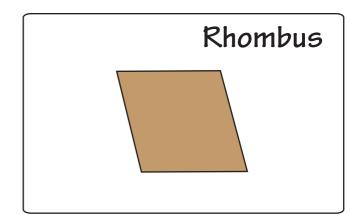






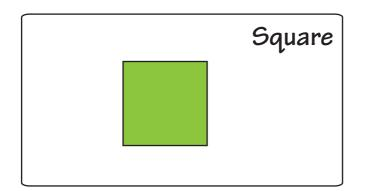


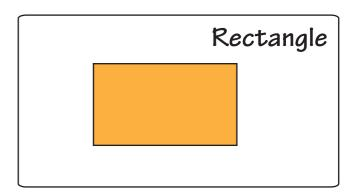


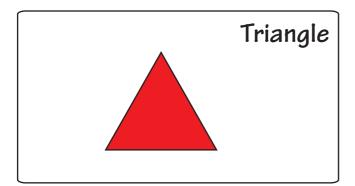





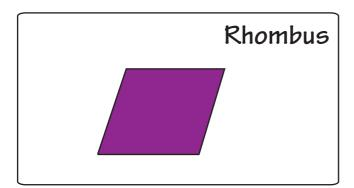
2D Standard Shapes Chart

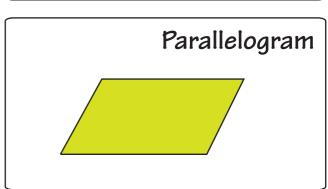


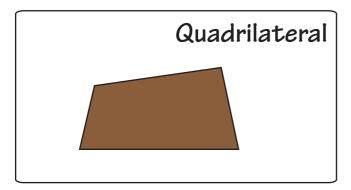


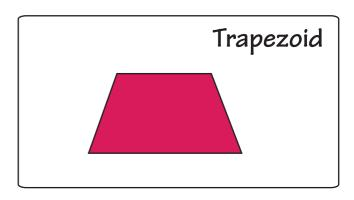


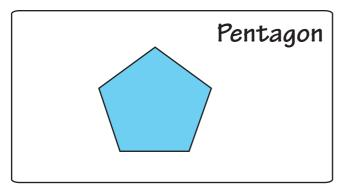


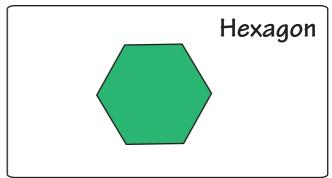










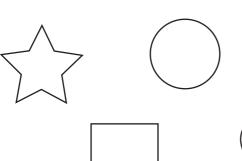





Coloring Shapes

Date _____


Color all squares red and all triangles green.




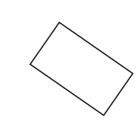















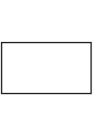




















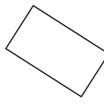


























Color all rectangles yellow and all circles pink.				



















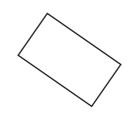




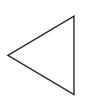














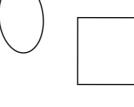
















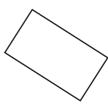

























Matching Shapes

Date _____

Match the 2D Shapes.


1)



•

2)






3)






4)





5)




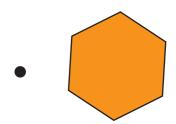




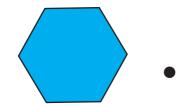
Match the 2D Shapes.

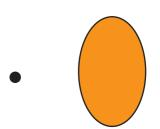
1)



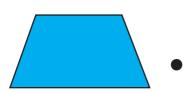



2)







3)






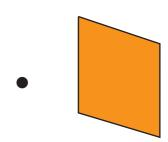
4)





5)







Match the 2D names with its respective shapes.


1)

Triangle •



2)

Rectangle •



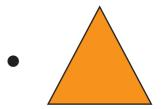
3)

Square •



4)

Heart •



5)

Star •






Match the 2D names with its respective shapes.

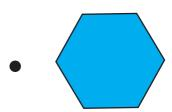
1)

Rhombus •



2)

Oval •



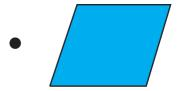
3)

Hexagon •



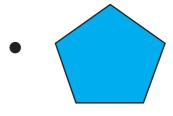
4)

Pentagon •



5)

Trapezoid •





Cut-Glue Activity Date

Cut the 2D them on tl	shapes from the ne correct spaces	box given at the given below.	end of the page a	nd paste
į. _	Square	į. -	Circle	
 	Triangle		Rectangle	
<u></u>	Heart		Star	



Cut the 2D shapes from the box given at the end of the page and paste them on the correct spaces given below.					
Ĺ	Oval	Ĺ	Rhombus		
_	Trapezoid	_	Parallelogram		
į					
£	Pentagon	-	Hexagon	,	


11




Identify Shapes

Date ____

Identify and pick the names of the shapes given below.

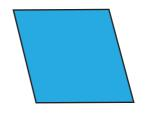













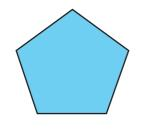
Rectangle Rhombus Square Triangle Circle Heart




Identify and pick the names of the shapes given below.















	Trapezoid	Pentagon
Hexagon		Triangle
Circle	Oval	Parallelogram



Shapes - Real life objects

What 2D shapes do the 3D objects represent?















Shapes - Real life objects

Draw appropriate real life objects for the given 2D shapes.

Square

Circle

Triangle

Rectangle

Oval



Drawing Shapes

Date _____

Draw the given 2D shapes and color them.

Square

Heart

Star

Circle

Rectangle

Triangle

Oval

Rhombus



Draw the given 2D shapes and color them.

Rectangle

Triangle

Parallelogram

Trapezoid

Pentagon

Circle

Rhombus

Hexagon